OPTIMIZATION OF THE ANP AND SET COVERING METHOD FOR THE ALLOCATION OF TANKER IN THE EAST SEA REGION OF INDONESIA

Arys Susanto¹, Arica Dwi Susanto¹, Ahmadi¹, Okol S Suharyo¹

¹Indonesian Naval Technology College, STTAL Bumimoro-Morokrembangan, Surabaya 60187, Indonesia

ABSTRACT

As an archipelago which has a wider sea area than land, Indonesia, in this case the oil company, must be able to serve and accommodate oil throughout the Indonesian sea, especially the eastern region. The lack of tanker cause the run out of fuel oil in remote areas, so there needs to be a sector division included in oil companies. The method used by researchers was the Analytic Network Process (ANP) approach and the set covering problem method. By determining the right dock location for the Tanker, the dock would be able to cover the entire existing sector, and through the determination of the proper tanker assignment plan, the entire territory of Eastern Indonesia would be able to be covered by the presence of the Tanker. The results of the study show that the candidate starting point assignment was produced by 4 (four) ports as the starting point for the assignment of tankers. These ports consist of Ambon in charge of covering sectors 4, 5, 6 and 7, Makasar port was in charge of sector 1 and to cover sector 3 while Tegal port is in charge of covering the patrol sector 2.

Keywords: ANP, Set Covering Problem, Optimization, Tanker

1. INTRODUCTION.

As an archipelago which has a wider sea area than land, Indonesia, in this case the oil company, must be able to serve and accommodate oil throughout the Indonesian sea, especially the eastern region. As a supporting component of national defense at sea, the Government strongly supports oil companies that can facilitate the needs of fishing vessels or government-owned vessels. Thus, the ships don't need to worry about running out of oil in the middle of the sea.

This paper used some kinds of literature to support the research, for example paper titled Application of Analytic Network Process (ANP) in Business Environment: A Comprehensive Literature Review (A. Jayant, 2015). Comparative Analysis Results of Towing Tank and Numerical Calculations With Harvald Guldammer Method (I Nengah Putra, 2017). Applying the ANP Model for Selecting the Optimal Full-service Advertising Agency (Pi-Fang Hsu, 2011). Using Analytical Network Process (Anp)

Method To Prioritize Strategies Resulted From Swot Matrix Case Study: Neda Samak Ashena Company (Mohammadreza Shojaei, 2013). Type of Ship Trim Analysis on Fuel Consumption with a Certain Load and Draft (I Nengah Putra, 2017) Analytical Network Process (ANP) to Recommend an Ice Cream to a Diabetic Patient (Suhas M. Gaikwad, 2015). Relaxation Heuristics For The Set Covering Problem (Shunji Umetani, 2007). Technology Selection for Product Innovation Using Analytic Network Process (ANP)-A Case Study (Thangamani, 2012). Analysis of The Propulsion System Towards The Speed Reduction of Vessels Type PC-43 (Arica Dwi Energy-Aware Set-Covering Susanto, 2017). Approaches for Approximate Data Collection in Wireless Sensor Networks (Chih-Chieh Hung, 2012). Fundamentals of The Analytic Network Process-Dependence Feedback and in Decision-Making With a Single Network (Saaty, Multidimensional Balanced Decision Model (Fabio De Felice, 2015). Solution of Problem of Set Covering by Means of Genetic Algorithm (Ananiashvili, 2015). Comparative Study of AHP and ANP on Multi-Automotive Suppliers with Multi-Criteria (Amir Azizi, 2014). Consistency Test in ANP Method with Group Judgment Under Intuitionistic Fuzzy Environment (Son, 2014). Improved Association Rules Mining based on Analytic Network Process in Clinical Decision Making (Khademolgorani, 2016). Food Sustainable Model Development: An ANP Approach to Prioritize Sustainable Factors in the Romanian Natural Soft Drinks Industry Context (Răzvan Cătalin Dobrea, 2015). The Optimization Of Multipurpose Building Development On Project Scheduling Precedence Diagram Method (PDM) (Arica Dwi Susanto, 2018). An Efficient Mean Field Approach to The Set Covering Problem (Mattias Ohlsson, 2001). A Unified Model and Analysis For AHP and ANP (Takahashi, 2001). The DEA-FUZZY ANP Department Ranking Model Applied in Iran Amirkabir University (Babak Daneshvar Rouvendegh, 2010). Quality Function Deployment (QFD) and Analytic Network Process (ANP): an application to analyze a cohousing intervention (Lami, 2012). The Research on Energy-saving Technology of the Set Covering Base Station in Cellular Networks (Tian, 2014). The Set Covering Machine (Shawe-Taylor, 2002). Absolute o (logm) error in approximating random set covering: an average case analysis (Orestis A. Telelis, 2005).

The calculations used in this study was the Analytic Network Process (ANP) approach and the set covering problem method. By determining the right dock location for the Tanker, the dock would be able to cover the entire existing sector, and through the determination of the proper tanker assignment plan, the entire territory of Eastern Indonesia would be able to be covered by the presence of the Tanker.

2. MATERIALS/METHODOLOGY.

2.1. Multiple Criteria Decision Making (MCDM)

In this life, humans are always faced with various problems. One problem that is certainly would be experienced by humans is how to make an appropriate decision on various existing choices (alternatives) and criteria (attributes). Therefore, because of human intelligence and the desire to solve these problems, various methods and solutions were made. One of the most often used methods is the Multiple Criteria Decision Making (MCDM).

Problems with many criteria may be defined as a situation where a criterion is a consideration for choosing an alternative that is used:

- 1. To determine the best alternative or a set of the best alternatives (choice problems).
- 2. To rank alternatives from the best to the worst (ranking issues).
- 3. To divide alternative sets into alternative subsets based on several rules (sorting problems).

In real life problem, we often meet with several categories to select the best alternative design (choice problem) and prioritize best alternative (ranking the problem). Multiple Criteria Decision Making (MCDM) is a decision-making method consisting of theories, processes. and analytical methods for decision making involving uncertainty, dynamics, and multi-criteria aspects of a decision. In MCDM, the use of conventional optimization methods is generally limited to only one selection criterion, where the selection taken is the choice that best meets the objective function. However, the problems, especially those practical problems, are not that simple. There are times when subjective considerations must be included in the decision making process. For this reason, the MCDM method provides an alternative to utilizing objective and subjective considerations as the basis for decision making. There are two groups in MCDM, which are decision-making groups based on selected attributes or often known as Multiple Attribute Decision Making (MADM) and groups that are based on the synthesis of selected attributes or often called Multiple Objective Decision Making (MODM).

Multiple Objective Decision Making (MODM) uses an optimization approach, thus the mathematical model has to be found first in order to solve the problem. Then, it is maximized or minimized according to the mathematical model that has been obtained. Meanwhile, the Multiple Attribute Decision Making (MADM) uses a selection approach by first setting quantitative attributes and qualitative attributes of the components to be selected.

Multiple Criteria Decision Making (MCDM) is the terminology used in solving problems where there are two or more criteria that are not commensurate and contradictory. So that the presence of the MCDM approach is expected to get the best alternative (Saaty, 2004)

2.2. Analytic Network Process (ANP)

Analytic Network Process (ANP) is a method that produces a framework to overcome decision-making problems without involving assumptions related to independence between higher level elements with weak and independent elements in one level.

Like the AHP, ANP involves hierarchical relationships. Hierarchical

control, however, does not require a standard structure such as the AHP so that it can handle complex relationships between decision levels with attributes. This ANP models the system with feedback and system where one level may dominate or be dominated, both directly and indirectly by other levels. In ANP, a pairwise comparison method is used as in the AHP. This pairwise comparison process uses numbers/scales that reflect the level of importance/preference of a decision element with other decision elements in the same hierarchy level. This helps decision makers to compare each element of the decision, because in each paired comparison, they only concentrate on two of them.

Table 1. Pairwise Comparison Scale

Importance Level	Definition
1	Both elements are equally important
3	One element is slightly more important than the other elements.
5	One element is actually more important than the other elements.
7	One element is clearly more important than the other elements.
9	One element is absolutely more important than other elements.
2,4,6,8	Middle values between 2 adjoining assessments.

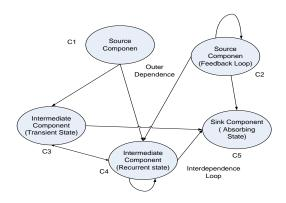


Fig. 1 Feedback network Structure

Steps for Resolving ANP:

- 1. Step 1: Constructing and structuring the problem.
- 2. Step 2: Pairwise comparison matrix that shows the relevance
- 3. Step 3: Calculation of the consistency ratio

 $CI = (\lambda max - N) / (N - 1) 2.1$

- 4. Step 4: Supermatrix formation and analysis
- 5. Step 5: Choose the best alternative.

Set Covering Problem

The covering set is one part of the problem of location-allocation. The purpose and location-allocation model is to determine the location of facilities that can minimize the cost of assigning facilities to customers by limiting that each facility is assigned to a set number of customers. Service to customers from facilities to be placed depends on the distance between the customer and the facilities assigned to the customer. The problem of set covering is to place the minimum number of facilities needed to cover all node demand.

Formulation of location minimalized problem solving was defined as follows:

> I = set from node demand indexed by i.

- \rightarrow j = set of Port location candidate indexed by j.
- $ightharpoonup d_{(i,j)}$ = length between candidate i and node demand j.
- \triangleright D_c = range.
- $ightharpoonup N_j = \{j \setminus d_{(i,j)} \le D_c\}$

Result

In this section, data collection was performed to those which were relevant and related to existing problems. The data obtained was used as input for data processing to find the optimal solution to the existing problems. Data collection and processing was performed to r determine the weight of the dock. Data collection was subsequently performed for the completion of modeling Set Covering Problem. Processing data with Set Covering Problem was performed in two stages, the first stage was processing with the aim of maximizing the weight and coverage of the dock. The second stage was processing with a purpose in which modeling was made using the results of processing in the first stage or was the result of processing the first goal.

Port names and naming codes (for assisting the ANP calculations) is shown in table 2 below:

Table 2. Name and coding in ANP Calculation

No.	Name	Code	No.	Name	Code
1	DOCK	Р	23	KOTABARU	A13
2	OPERATIONAL	D	24	KUPANG	A14
3	ENVIRONTMENT CONDITION	K	25	MAKASAR	A15
4	SUPPLY	D1	26	MANADO	A16
5	REPAIRMENT	D2	27	MATARAM	A17
6	PORT	D3	28	MAUMERE	A18
7	PERSONNEL	D4	29	MERAUKE	A19
8	CLIMATE AND WHEATHER	K1	30	NUNUKAN	A20
9	GEOGRAPHIC CONDITION	K2	31	P.ROTE	A21
10	SUMDA CONDITION	K3	32	PALU	A22

No.	Name	Code	No.	Name	Code
11	AMBON	A1	33	SANGATA	A23
12	ARU	A2	34	SEMARANG	A24
13	BALIKPAPAN	A3	35	SORONG	A25
14	BANJARMASIN	A4	36	SURABAYA	A26
15	BANYUWANGI	A5	37	TAHUNA	A27
16	BATUPORON	A6	38	TARAKAN	A28
17	BIAK	A7	39	TEGAL	A29
18	CILACAP	A8	40	TERNATE	A30
19	DENPASAR	A9	41	TIMIKA	A31
20	GORONTALO	A10	42	TOLI-TOLI	A32
21	JAYAPURA	A11	43	TUAL	A33
22	KENDARI	A12			

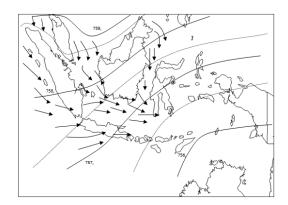


Fig. 2 Isobar Lines and Wind Directions for January-February in the Indonesian Archipelago

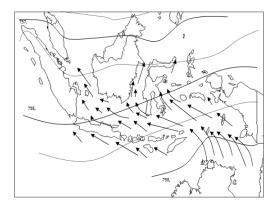


Fig. 3 Isobar Lines and Wind Directions for July-August-September in the Indonesian Archipelago

Pairwise Comparison

The next stage after data was obtained, is data processing activities. With regard to the method used in this study, the ANP method and the data processing is used and performed through the help of Super

Decisions Software. The processed data was questionnaire data which was the respondent's perception regarding the prioritization of the tanker dock.

Table 3. Pairwise Comparison between Criteria

	В	K
В	1,00	1,00
K		1,00

Table 4. Pairwaise Comparison Inter-subcriteria in Operational Supporting Criteria

	D1	D2	D3	D4
D1	1,00	2,94	2,29	5,12
D2		1,00	0,32	3,09
D3			1,00	3,03
D4				1,00

Table 5. Pairwaise Comparison Inter-subcriteria in Environment Condition

	K1	K2	К3
K1	1,00	1,00	3,09
K2		1,00	3,03
K3			1,00

Table 6. Pairwise Comparison affecting Source Condition Geographically on Subcriteria Weather Climate and Resource Conditions.

	K1	K3
K 1	1,00	2,94
K3		1,00



Fig. 4 Total Inconsistency Report in Supply Facility Subcriteria

Table 7. Alternative Priority

NO.	Name	Ideals	Normal's	Raw	Dock
1	A26	1.000.000	0.129184	0.035484	SURABAYA
2	A15	0.566836	0.073226	0.020113	MAKASAR
3	A24	0.557147	0.071975	0.019770	SEMARANG
4	A1	0.519812	0.067152	0.018445	AMBON
5	A16	0.516969	0.066784	0.018344	MANADO
6	A3	0.432721	0.055901	0.015355	BALIKPAPAN
7	A3 A17	0.432721	0.033901	0.013333	MATARAM
8	A17 A25	0.324549	0.047770	0.013121	SORONG
9	A25 A5				BANYUWANGI
		0.262854	0.033957	0.009327	
10	A14	0.247952	0.032031	0.008798	KUPANG
11	A23	0.222884	0.028793	0.007909	TEGAL
12	A29	0.218793	0.028265	0.007764	CILACAP
13	A8	0.200775	0.025937	0.007124	SANGATA
14	A33	0.198949	0.025701	0.007059	DENPASAR
15	A9	0.197727	0.025543	0.007016	BANJARMASIN
16	A4	0.188271	0.024322	0.006681	TUAL
17	A11	0.179952	0.023247	0.006385	JAYAPURA
18	A18	0.171118	0.022106	0.006072	PALU
19	A22	0.165350	0.021361	0.005867	MAUMERE
20	A28	0.155704	0.020114	0.005525	TARAKAN
21	A12	0.141321	0.018256	0.005015	KENDARI
22	A20	0.100487	0.012981	0.003566	NUNUKAN
23	A27	0.090046	0.011632	0.003195	BATUPORON
24	A10	0.089717	0.011590	0.003183	GORONTALO
25	A6	0.089504	0.011563	0.003176	KOTABARU
26	A13	0.085271	0.011016	0.003026	TAHUNA
27	A30	0.074759	0.009658	0.002653	BIAK
28	A7	0.074752	0.009657	0.002652	TERNATE
29	A31	0.063919	0.008257	0.002268	TIMIKA
30	A19	0.061914	0.007998	0.002197	MERAUKE
31	A32	0.060671	0.007838	0.002153	TOLI-TOLI
32	A2	0.056411	0.007287	0.002002	ARU
33	A21	0.053973	0.006972	0.001915	P.ROTE

Alternative Sensitivity Analysis

Sensitivity analysis was performed by using Super Decision software by changing the weight values on alternatives. So it would be known whether by changing the value of the weight value in the alternative, it would affect the results of the initial ranking or not. When there is a change in ranking, the change is called the critical point of an alternative.

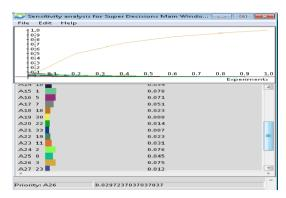


Fig. 5 Sensitivity Diagram

Set Covering Method

Calculate the distance and extent of coverage of tankers during sailing.

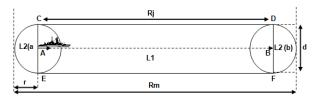


Fig. 6 The range area of Tanker Coverage

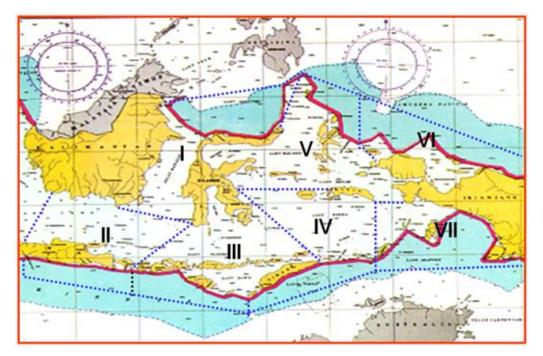


Fig. 7 Patrol Sector Map of Eastern Indonesia Region

Table 8. Zero-One Results The Second Purpose Function of One Tanker Unit

DOCK			SE	CTC)R		
DOCK	1	2	3	4	5	6	7
AMBON	1	1	1	1	1	1	1
BALIKPAPAN	1	1	1	1	1	1	1
BANYUWANGI	1	1	1	1	1	1	1
MAKASAR	1	1	1	1	1	1	1
MATARAM	1	1	1	1	1	1	1
SEMARANG	1	1	1	1	1	1	1
TEGAL	1	1	1	1	1	1	1

Table 9. Zero-One Results The Second Purpose Function of Four Tanker Units

Dock	SECTOR						
DOCK	1	2	3	4	5	6	7
AMBON	0	0	0	1	1	1	1
MAKASAR	1	0	0	0	0	0	0
MATARAM	0	0	1	0	0	0	0
TEGAL	0	1	0	0	0	0	0

3. RESULT AND DISCUSSION.

Based on the results obtained from data collection and processing, the analysis and interpretation of the results, the output of the Super Decisions program and optimization of the LINGO program show that the results of weighting of the Port candidates, the location of the selected Port and the assignment plan for Tanker Ships are as follows:

3.1. The weighting of Port Candidate with ANP

The weighting results for 33 (thirty three) candidates for the Port that will be used as Ports for Tanker show the alternative priority of the Port as follows:

Table 10. Port Alternative Priority

(Source: Processed Data with Software Super Decisions)

NO.	Name	Ideals	Normal's	Raw	Port
1	A26	1.000.000	0.129184	0.035484	SURABAYA
2	A15	0.566836	0.073226	0.020113	MAKASAR
3	A24	0.557147	0.071975	0.019770	SEMARANG
4	A1	0.519812	0.067152	0.018445	AMBON
5	A16	0.516969	0.066784	0.018344	MANADO
6	A3	0.432721	0.055901	0.015355	BALIKPAPAN
7	A17	0.369779	0.047770	0.013121	MATARAM
8	A25	0.324549	0.041927	0.011516	SORONG
9	A5	0.262854	0.033957	0.009327	BANYUWANGI
10	A14	0.247952	0.032031	0.008798	KUPANG
11	A23	0.222884	0.028793	0.007909	TEGAL
12	A29	0.218793	0.028265	0.007764	CILACAP
13	A8	0.200775	0.025937	0.007124	SANGATA
14	A33	0.198949	0.025701	0.007059	DENPASAR
15	A9	0.197727	0.025543	0.007016	BANJARMASIN
16	A4	0.188271	0.024322	0.006681	TUAL
17	A11	0.179952	0.023247	0.006385	JAYAPURA
18	A18	0.171118	0.022106	0.006072	PALU
19	A22	0.165350	0.021361	0.005867	MAUMERE
20	A28	0.155704	0.020114	0.005525	TARAKAN
21	A12	0.141321	0.018256	0.005015	KENDARI
22	A20	0.100487	0.012981	0.003566	NUNUKAN
23	A27	0.090046	0.011632	0.003195	BATUPORON
24	A10	0.089717	0.011590	0.003183	GORONTALO
25	A6	0.089504	0.011563	0.003176	KOTABARU
26	A13	0.085271	0.011016	0.003026	TAHUNA
27	A30	0.074759	0.009658	0.002653	BIAK
28	A7	0.074752	0.009657	0.002652	TERNATE
29	A31	0.063919	0.008257	0.002268	TIMIKA
30	A19	0.061914	0.007998	0.002197	MERAUKE
31	A32	0.060671	0.007838	0.002153	TOLI-TOLI
32	A2	0.056411	0.007287	0.002002	ARU
33	A21	0.053973	0.006972	0.001915	P.ROTE

the distance of coverage of Tanker Vessels.

3.2. Determination of Ports with ANP and Set Covering

Determination of Ports was performed by combining the Port weighting results and

The result from the optimization of output from

the LINGO program show that from 33 (thirty three) Port candidates, 7 (seven) piers were selected as ports for tanker ships consisting of:

Table 11. Selected Port

No.	Port
1	AMBON
2	BALIKPAPAN
3	BANYUWANGI
4	MAKASAR
5	MATARAM
6	SEMARANG
7	TEGAL

Table 12. Not Selected Port

No.	Port	No.	Port
1	ARU	14	MERAUKE
2	BANJARMASIN	15	NUNUKAN
3	BATUPORON	16	P.ROTE
4	BIAK	17	PALU
5	CILACAP	18	SANGATA
6	DENPASAR	19	SORONG
7	GORONTALO	20	SURABAYA
8	JAYAPURA	21	TAHUNA
9	KENDARI	22	TARAKAN
10	KOTABARU	23	TERNATE
11	KUPANG	24	TIMIKA
12	MANADO	25	TOLI-TOLI
13	MAUMERE	26	TUAL

Determination of Assignment Planning with Set Covering

Based on the determination of Tanker assignment planning that used coverage area limits, it was found that the result was not optimal, this means that when tanker faced with the presence of an extensive division of the existing patrol sector, it would not be able to carry out individual patrols.

The LINGO program output will be optimal when the coverage limitation function uses an area of 4 (four) tankers. Changes to the limit function will be obtained by optimizing Tanker Ship assignments as follows:

Table 13. Selected Port in Assignment Plan

No.	Code	Port	Sector
1	Α	AMBON	4,5,6,7

2	В	MAKASAR	1
3	С	MATARAM	3
4	D	TEGAL	2

Table 14. Not Selected Port in Assignment Plan

No.	Port
1	BANYUWANGI
2	SEMARANG

4. CONCLUSION.

Based on the calculation and analysis of ANP data and Set Covering along with the output optimization results from the LINGO program, it shows that from 33 (thirty three), the researchers concluded that the selected ports were 7 ports (Ambon, Balikpapan, Banyuwangi, Makassar, Mataram, Semarang, Tegal) while there were 13 unselected ports (Aru, Banjarmasin, Batuporon, Biak, Cilacap, Denpasar, Gorontalo, Jayapura,

Kendari, Kotabaru, Kupang, Manado, Maumere, Merauke, Nunukan, P.Rote, Palu, Sangata, Sorong, Surabaya, Tahuna, Tarakan, Ternate, Timika, Toli-Toli, Tual) and selected ports in the assignment plan were 4 ports (Ambon, Makassar, Mataram, Tegal) while the ports not selected in the assignment plan were 3 ports (Balikpapan, Banyuwangi,

Semarang). As candidates for the starting point of the assignment, 4 (four) ports were produced as the starting point for assigning tankers. These ports consist of Ambon in charge of covering sectors 4, 5, 6 and 7, Makasar port which is in charge of sector 1 and to cover sector 3 while Tegal port is in charge of covering the patrol sector 2.

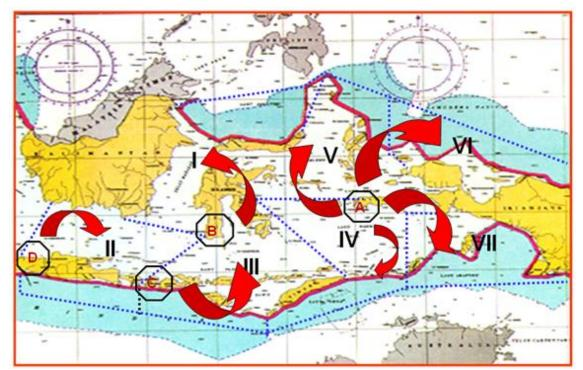


Fig. 8 Selected Port and Assignment Plan

5. ACKNOWLEDGEMENTS.

This research has been Supported by Indonesia Naval Technology College (STTAL).

6. BIBLIOGRAPHY.

A. Jayant, V.P.U.K. (2015) 'Application of Analytic Network Process (ANP) in Business Environment: A Comprehensive Literature Review', *International Journal of Research in Mechanical Engineering & Technology*, vol. 5, no. 1, pp. 29-37.

Amir Azizi, R.m. (2014) 'Comparative Study of AHP and ANP on Multi-Automotive Suppliers with Multi-Criteria', Proceedings of the International MultiConference of Engineers and Computer Scientists, Hong Kong, 1-6.

Ananiashvili, N. (2015) 'Solution of Problem of Set Covering by Means of Genetic Algorithm', *Computer Science and Telecommunications*, pp. 16-23.

Arica Dwi Susanto, A.O.S.S.I.G. (2017) 'Analysis of The Propulsion System Towards The Speed Reduction of Vessels Type PC-43', *International Journal of Engineering Research and Application*, vol. 7, no. 4, pp. 08-15.

Arica Dwi Susanto, A.A.O.S.S. (2018) 'The Optimization Of Multipurpose Building Development On Project Scheduling Using Precedence Diagram Method (PDM)', *ASRO JOURNAL-STTAL*, vol. 9, no. 1, pp. 1-7.

Babak Daneshvar Rouyendegh, S.E. (2010) 'The DEA – FUZZY ANP Department Ranking Model Applied in Iran Amirkabir University', *Acta Polytechnica Hungarica*, vol. 7, no. 4, pp. 103-114.

Chih-Chieh Hung, W.-C.P.a.W.-C.L. (2012) 'Energy-Aware Set-Covering Approaches for Approximate Data Collection in Wireless Sensor Networks', *IEEE TRANSACTIONS ON KNOWLEDGE AND DATA ENGINEERING*, vol. 24, no. 11, pp. 1993-2007.

Fabio De Felice, A.P. (2015) 'Multidimensional Balanced Efficiency Decision Model', *Journal of Technology Management & Innovation*, vol. 10, no. 3, pp. 92-103.

I Nengah Putra, A.D.S.O.S.S. (2017) 'Comparative Analysis Results of Towing Tank and Numerical Calculations With Harvald Guldammer Method', *International Journal of Applied Engineering Research*, vol. 12, no. 21, pp. 10637-10645.

I Nengah Putra, A.D.S.H.L. (2017) 'Type of Ship Trim Analysis on Fuel Consumption with a Certain Load and Draft', *International Journal of Applied Engineering Research*, vol. 12, no. 21, pp. 10756-10780.

Khademolqorani, S. (2016) 'Improved Association Rules Mining based on Analytic Network Process in Clinical Decision Making', (IJACSA) International Journal of Advanced Computer Science and Applications, vol. 7, no. 10, pp. 255-260.

Lami, F.A.a.I.M. (2012) 'Quality Function Deployment (QFD) and Analytic Network Process (ANP): an application to analyze a cohousing intervention', *Journal of Applied Operational Research*, vol. 4, no. 1, pp. 14-27.

Mattias Ohlsson, C.P.B.S. (2001) 'An Efficient Mean Field Approach to The Set Covering Problem',

European Journal of Operational Research, pp. 583-595.

Mohammadreza Shojaei, S.A.S.S.A. (2013) 'Using Analytical Network Process (Anp) Method To Prioritize Strategies Resulted From Swot Matrix Case Study: Neda Samak Ashena Company', INTERDISCIPLINARY JOURNAL OF CONTEMPORARY RESEARCH IN BUSINESS, vol. 4, no. 9, pp. 603-618.

Orestis A. Telelis, V.Z. (2005) 'Absolute o (logm) error in approximating random set covering: an average case analysis', *Information Processing Letters 94*, pp. 171-177.

Pi-Fang Hsu, M.-H.K. (2011) 'Applying the ANP Model for Selecting the Optimal Full-service Advertising Agency', *International Journal of Operations Research*, vol. 8, no. 4, pp. 48-58.

Răzvan Cătalin Dobrea, G.M.a.C.B. (2015) 'Food Sustainable Model Development: An ANP Approach to Prioritize Sustainable Factors in the Romanian Natural Soft Drinks Industry Context', *Sustainability*, pp. 10007-10020.

Saaty, T.L. (2004) 'Fundamentals of The Analytic Network Process-Dependence and Feedback in Decision-Making With a Single Network', *JOURNAL OF SYSTEMS SCIENCE AND SYSTEMS ENGINEERING*, vol. 13, no. 2, pp. 129-157.

Shawe-Taylor, M.M.a.J. (2002) 'The Set Covering Machine', *Journal of Machine Learning Research*, pp. 723-746.

Shunji Umetani, M.Y. (2007) 'Relaxation Heuristics For The Set Covering Problem', *Journal of the Operations Research*, vol. 50, no. 4, pp. 350-375.

Son, L.N. (2014) 'Consistency Test in ANP Method with Group Judgment Under Intuitionistic Fuzzy Environment'. *International Journal of Soft*

Computing and Engineering (IJSCE), vol. 4, no. 3, pp. 68-71.

Suhas M. Gaikwad, R.R.J.P.M. (2015) 'Analytical Network Process (ANP) to Recommend an Ice Cream to a Diabetic Patient', *International Journal of Computer Applications*, vol. 121, no. 12, pp. 50-54. Takahashi, K.a.S.a.I. (2001) 'A Unified Model and Analysis For AHP and ANP', *Journal of the Operations Research*, vol. 44, no. 1, pp. 67-89.

Thangamani, G. (2012) 'Technology Selection for Product Innovation Using Analytic Network Process (ANP)—A Case Study', *International Journal of Innovation, Management and Technology*, vol. 3, no. 5, pp. 560-565.

Tian, Y. (2014) 'The Research on Energy-saving Technology of the Set Covering Base Station in Cellular Networks', *The Open Automation and Control Systems Journal*, pp. 1022-1028.