

Jurnal Pendidikan Kimia

Vol. 13 | No. 1 |22 - 37| April | 2021 ISSN: 2085-3653| e-ISSN: 2549-3116 https://jurnal.unimed.ac.id/2012/index.php/jpk https://jurnal.unimed.ac.id

Student worksheet oriented on science, technology, engineering, and mathematics (STEM) with PjBL model on acid base matter by using natural product

Imtikhana Nur Khofifah¹, and Mitarlis^{1,*}

¹Department of Chemistry, Faculty of Mathematic and Natural Sciences, Universitas Negeri Surabaya, 60231, Indonesia

*Corresponding author: M, mitarlis@unesa.ac.id

DOI: 10.24114/jpkim.v13i1.24141

Article history: Received: 06 February 2021 Revised: 25 February 2021 Accepted: 25 February 2021

Abstract: This study aims to describe the feasibility of the student worksheet developed in improving critical, creative, collaborative, and communicative thinking skills of students on acid-base material by using natural product. The student worksheet developed refers to the project-based learning model, which is integrated to science, technology, engineering, and mathematics (STEM). Method of this study uses a 4-D model (define, design, develop and disseminate), which is limited only to the development stage, and limited trials are carried out to nine students at senior high school. The feasibility of student worksheet is viewed from three aspects, namely validity, practicality, and effectiveness. The validity is viewed from the results of content and construct validity. The results obtained on each criterion show that the percentage score of 92.95% and 91.15% on very good category. The student worksheet's practicality in terms of activity observation and student response for each component obtained a percentage score of 95.18% and 88.09% on very practical category. The student worksheet's effectiveness in terms of the completeness of student learning outcomes showed an increase in the average N-Gain score of 0.84 on very high category and declared effective. Thus, the feasibility of the developed student worksheet in terms of all aspects such as percentage of scores obtained \geq 61% in the aspects of validity, practicality and N-gain \geq 0.3 in the aspect of effectiveness. So, the developed students worksheet oriented to STEM with PjBL model on acid base matter by using natural product is feasible for use in the learning.

Keywords: acid-base, PjBL, STEM, student worksheet

1. Introduction

The Indonesia education paradigm provides an overview of ongoing learning process that integrated with technology (Hendayana, 2020). The rapid development of science and technology in the 21st century impacts on fierce competition in various

fields, especially in field of education which is aimed improving the quality of human resources who can compete in the global era (Pratiwi et al. 2019). Good cooperation is needed in dealing with these demands. Besides, the curriculum is also used as a basis for developing learning innovations and preparing students to be communicative, collaborative, creative, innovative skills, as well as critical and analytical thinking to effectively solve real-world problems that are able to keep up with the needs of the times and times (Mitarlis et al. 2020).

The government's efforts to improve the quality of education in Indonesia by developing the mindset of students as stated in the 2013 Curriculum demands of 21st century competencies (Witri et al. 2020). Based on Permendikbud No. 36 of 2018, the 2013 curriculum requires students to be active during learning activities and expected to build their own knowledge (Kemendikbud, 2018). This curriculum also changes the mindset from teacher centered to be student centered. Teachers in the learning process not only provide information but also act as organizers and learning facilitators for students (Wahyono et al. 2020).

The world of education has changed due to COVID-19 outbreak which has hit almost all countries in the world. The government has made various policies to break the chain of spreading COVID-19, especially in education field. Referring to Circular Number 4 of 2020 concerning Education Implementation during COVID-19, the learning process implementation is carried out online (Kemendikbud, 2020).

Online learning is currently considered to be more centered on students which are able to increase the responsibility in learning, prepare their own learning, evaluate, organize, maintain motivation in learning, and increase student interest (Sadikin and Hamidah, 2020). According to Melania (2020) online learning makes students understand technology, be more creative in completing tasks, and condition themselves as comfortably as possible to learn without formal rules.

During online, the learning process implementation gives limited interaction between students and teachers, especially not all subjects can be implemented indirectly as in chemistry subjects. Chemistry is the study of the structure, changes in matter, and the energy that accompanies it. Chemistry learning emphasizes the development of skills, technology, and their application in everyday life (Permanasari, 2016). The chemistry implementation learning understands basic concepts to improve science skills and critical thinking. Chemistry is an experimental science that requires learning activities such as practicums or projects to help improve students' understanding.

Based on research, the Program for International Student Assessment (PISA) shows poor performance with high equity criteria related to STEM. Indonesia is ranked 63 in the mathematics sector out of 72 countries that are members of the OECD with an average score of 379 and ranked 62 for the field of science with an average score of 389 (OECD, 2018). The Indonesian students low ability in the fields of science and mathematics is caused by the use of learning methods and approaches

that don't encourage critical thinking (STEM, 2020). The project based learning model is integrated with Science, Technology, Engineering, and Mathematics (STEM) approach which can organize research and student problems management (Mulyani, 2019).

STEM is an innovative learning approach designed to improve science skills, technology skills, engineering, and mathematics that are able to complete globally (Wisudawati, 2018). The STEM approach integrates four interdisciplinary, namely science, technology, engineering, and mathematics into a holistic unit based on the everyday life context in learning process (Bybee, 2013). Science requires mathematics as a data processing tool, while technology and engineering are science applications (Afriana et al. 2016). Learning that integrated with STEM consists of 4C, namely creativity, critical thinking, collaboration, and communication (Rahmatina et al. 2020). The integration of STEM aspects during learning activities will improve learning outcomes and scientific literacy.

Project Based Learning (PjBL) is a learning model that fits the STEM approach. PjBL focuses on student centered teaching activities by providing freedom to explore in planning learning activities and carrying out project tasks so as to produce a product (Ningtyas et al. 2019). Through PjBL, students can gain learning experiences that are learning to obtain concepts built based on the products produced. The application of PjBL is more appropriate in interdisciplinary learning because it involves many different academic skills, such as reading, writing, arithmetic, and building conceptual understanding (Afriana et al. 2016). Interactive learning with PjBL model is effective to improving student skills that can affect the acquisition of learning outcomes (Harefa et al. 2019; Silaban, 2021).

The appropriate teaching materials must support learning models use, such as student worksheets (Prastowo, 2014). Student worksheet is defined as sheets containing tasks that students must complete, usually in the form of instructions or steps to complete a task referring to Basic Competencies and Learning Indicators that must be achieved (Depdiknas, 2008). The use of student worksheet in the learning activities is essential to improve the quality of learning.

The pre-research results conducted at SMAN 1 Gedangan, as many as 71% of students revealed that the teaching materials commonly used student worksheet. As many as 79% of students have heard of STEM, but have never received a student worksheet that is integrated with the STEM aspect. This is not in line with skills-oriented teaching materials at 21st century according to the 2013 Curriculum, which contains creative and innovative aspects through multidisciplinary learning and critical thinking (Kemendikbud, 2018). One of the chemical materials that apply these skills is acid-base material.

Acid-base matter is a material that is closely related to everyday life. This accordance with the PjBL learning used in this study, namely by utilizing natural product as an acid-base indicator. Natural product used as indicators are generally

easy to find in the environment. The use of natural product in acid-base learning can facilitate the implementation of the learning process, first in the conditions of the COVID-19 pandemic, which requires online learning implementation. The use of natural product in learning is also an effort to support creating an environment with a Green Chemistry insight. Based on Mitarlis et al. (2018) the concept of Green Chemistry is a product innovation design that is oriented towards the coloring levels and stages of dangerous substances. The efforts to support this innovation can be realized by using acid indicators from natural product integrated with STEM aspects.

The action needed from the STEM-oriented student worksheet development research using PjBL model based on the description above. This study aims to describe the feasibility of the developed student worksheet, covering three aspects, namely validity, practicality, and effectiveness.

2. Methods

2.1 Research Design

The student worksheet development type refers to the Four-D method (4-D) research designed by Thiagarajan and Semmel. The 4-D model consists stages (1) define, (2) design, (3) develop, and (4) disseminate. This study aims to know the student worksheet feasibility development (Ibrahim and Wahyukartiningsih, 2014).

2.2 Research Subject

Research subject was need at stage of limited research trials. It had been done at SMAN 1 Gedangan to nine students of class XI IPA who were selected heterogeneously based on their academic abilities and small group form. According to Vygotsky's theory, students can learn through interaction and help from other peers who experts (Slavin, 2011).

2.3 Data Collection Techniques and Instruments

Feasibility of student worksheet in terms of validity, practicality, and effectiveness (Nieveen and Theerjd, 2010). The data technique that used in this study by review sheet instruments and validation sheets to assess the validity, then the activity observation sheet instruments and student questionnaires to assess the student worksheet practicality and effectiveness which was viewed from the student learning outcomes completeness through the pretest and posttest scores.

2.4 Data Analysis

The student worksheet validity was carried out by two chemistry lecturers and one chemistry teacher who gave scores for each criterion assessment of content validity and construct validity (presentation, language, graphic). The validation results were analyzed descriptively quantitatively using a Likert scale. Furthermore, it

is calculated to obtain the validity by comparing the scores obtained number and the score criteria. It is the calculation of the highest score × the number of aspects × the number of validators. After obtaining the percentage of validity, interpretation is carried out according to the criteria in Table 1.

adle 1
core Interpretation
Category
Very Invalid
Invalid
Enough
Valid
Very Valid

7	Table 1
Validation Result S	core Interpretation
Percentage (%)	Category
0-20	Very Invalid
21–40	Invalid
41-60	Enough
61-80	Valid
0	

-	Table 2
N-Gain Sco	re Interpretation
Score	Category
g<0.3	Low
0.7≥g≥0.3	Medium
g>0.7	High

Student worksheet that has validated and declared fit for use, then a limited trial can be carried out. The data obtained from the results of the limited trial of students observations and students can be used to see the feasibility of student worksheet in the practical aspect. Data analysis was performed using the Guttman scale, then obtained the student worksheet practical. Student worksheet developed is declared to be practicality if reaches \geq 61% (Riduwan, 2016).

The aspect of effectiveness in terms of completeness of learning outcomes through the pretest and posttest was analyzed using an N-gain score to see the increase in students ability before and after learning using student worksheet STEM-PjBL. The increase in learning outcomes obtained by students is interpreted according to the criteria in Table 2. Student worksheet developed is declared to be effective if the results of the increase minimum value of 0.7 ≥g ≥0.3 in the medium category (Hake, 1999).

3. Results and Discussion

This study aims to describe the feasibility of the developed student worksheet in terms of its validity, practicality, and effectiveness. The developed student worksheet results are STEM oriented student worksheet and the learning refers to the stages of the PjBL model. The student worksheet development process uses a 4-D model with four stages that only carried out until develop stage.

3.1 Define Stage

This stage aims to define and determine the conditions of learning by analyzing the limitations of materials in the context of developing teaching materials. Several analyzes that must be passed before designing and developing student worksheet include by front end analysis, task analysis, student analysis, material analysis, and formulation of learning objectives (Ibrahim and Wahyukartiningsih, 2014). The defined stage results are the main formulations of learning objectives. Students can improve their science and mathematics abilities by making experimental product design innovations as problem solving in real life.

3.2 Design Stage

This stage, a prototype draft of the student worksheet, was developed as draft I (Ibrahim and Wahyukartiningsih, 2014). Some of things that were done at this stage, namely the identification of facilities and infrastructure, choosing format for the preparation of the student worksheet, and the initial design of the student worksheet by looking for acid-base material which was then arranged based on the previous format (Nua et al. 2018). The student worksheet content design refers to PjBL learning and the application of STEM aspects to acid-base material. The student worksheet design in Fig 1.



Fig 1. Draft I student worksheet; Cover (left); Example applying STEM aspect to PjBL model in student worksheet (right).

3.3 Develop Stage

This stage it produces a teaching material product, namely student worksheet, which is corrected based on the reviewer and validator suggestions (two chemistry lecturers and one chemistry teacher) through the validation process. The student worksheet Draft I in the previous stage was given to reviewer by with review sheet. The results are in the form of suggestions from reviewers as a basis to revise the student worksheet, it will produce student worksheet draft II. The following example of student worksheet revision suggestions for using background with inappropriate writing in Fig 2.




Fig 2. Example of revised student worksheet; before revision (left); after revision (right)

Student Worksheet draft II submitted to the validator to be carried out. After student worksheet declared valid, it can used for limited trials. The student worksheet products used contain all aspects of STEM. Chemistry learning with the STEM approach integrates the fields of science, technology, engineering, and mathematics (Susanti et al. 2018). Science aspects are integrated with the form of an concept explanation of acid-base material in each section and present phenomena related to applying the acid-base concept in everyday life. Students are required to identify this phenomenon by the conceptual understanding obtained in the student worksheet. With this material understanding, students are expected to combine it with technology to produce a product that can be used in people's life. Technology aspects are integrated with the explanation form of the concept application of acidbase properties using natural indicators substances. Aspect engineering is integrated with presenting information on the design of work procedures related to technology that applies acid-base concept and products resulting from project activities. In mathematics aspect, students are expected to be able to calculate the concentration of [H⁺] and [OH⁻] based on the indicated pH. It makes it easier for students to understand the concept of acid-base and its properties. The following example student worksheet product with the STEM application aspects in Fig 3.

Jurnal Pendidikan Kimia

Vol. 13 | No. 1 | 22 - 37 | April | 2021

It is ladonesia carry out market operations as a form of protection for consumers from the constraining shararbons subtances on the market. It was a form of protection for consumers from the market is difficult for the public to test. Turmeric extract is containe complex flows in food because Curcumin and heater the presence of flows in in food because Curcumin and heater the presence of flows in in food because Curcumin and heater the presence of flows in in food because Curcumin and heater the presence of flows in in food because Curcumin and heater the presence of flows in in food because Curcumin and heater the presence of flows in in food because Curcumin and heater the presence of flows in in food because curcumin and heater the indicator of natural ingredients. It was a containing weakly blails with the 1815 - 820. Meanwhile, the chemical proteins easies are drouged on turmeric page will change color to brick reduction. Making helicator of natural ingredients. It was a containing weakly blails with the test of an unal ingredients. It was a containing weakly blails with the test of does by extracting parts of natural ingredients. It was a contained in a direct or an unal ingredients. It was an of anoted and obtained a dark orange solution which can then be used as a indicator of natural ingredients. It was a contained to the present activity! It was a contained by the present in the present activity! It was a contained in the present activity! It was a contained in the present activity! It was a contained in the present activity! Agent of Engineering It was a contained in the present activity! Agent of Engineering It was a contained was a present activity! It was a contained was a present activity is a contained was acontained was acco	ing Student and Project Progress spect of Technology o the observations table bellow1 redients Natural Ingredient	d and Base 21
Num Design of point and the set of t	is Student and Project Progress spect of Technology o the observations table bellow1 redients Natural Ingredient	d and Base 21
Num Deside of Actives Image: Contract and indicator of Natural Ingredients Num Collection of model and and there in a different in the health workt. These finds in the different in the health workt. These finds in the different in the health workt. These finds in the different in the different in the health workt. These finds in the different in the diff	is Student and Project Progress spect of Technology o the observations table bellow1 redients Natural Ingredient	d and Base 21
1 Contrasting	ing Student and Project Progress spect of Technology on the observations table below 1 redients Natural Ingredient	d and Base 21
Image: A set of black are of Valueral lager directs The widespread use of Barax and Formalia has addrives in food which purpose is provide a denote trainer, bicroase elasticity, crunchiness and provide a sexocy of bang-hasting time, executing the strategies and the mathematic time is the beach words. These foods in momers (Fuel, 2010). Atmose very your, The Headen Office of The address of the strategies and the mathematic time is the beach words. These foods in the does and momers from (Jule Consumers Food, 2010). Atmose very your, The Headen Office of The strate Office of the strategies and strategies and the strategies and the strategies and	ing Student and Project Progress spect of Technology on the observations table below 1 redients Natural Ingredient	d and Base 21
Automatic and home and additives in flood which purpose to provide a denser taken, knowning and formula in additives in flood which purpose to provide a starchy flood is trenships in the brashh world. These fload is the comparison is the additive in the brashh world. These fload is the provide a denser taken, knowning is the additive operations as a floor of protection for comments fload. Protect additional market and supermarkets. This is of coarse will have to other trenships in the brashh officer and The Tinde Office trenships in the brashh officer and The Tinde Office trenships in the brashh officer and the taken to other dense in the brash have the commender date of the dense in the brashh officer and the taken to commune. Protect additional market and supermarkets. This is of coarse will have to other denses it contains a fload officer and the taken to other denses it contains or annon to complete the commender office the presence of Borach fload because fload the take to brash hold the taken the commends.	ing Student and Project Progress spect of Technology on the observations table below 1 redients Natural Ingredient	d and Base 21
Image: the wind speed are of Borex and Formalin as additives in finded which purpose to provide a denser texture, lacerase elasticity, crunchiness and provide a savey and long heating tasts, expectably in siturdy finds is increasingly a purpose to the save of Borex and three and subtement in the beak of the three texture is consistent of and the data of the texture of periodic and the data of the texture of periodic and the data of the dat	spect of Technology a the observations table belikow! redients Natural Ingredient	d and Base 21
your operation of sources and provide a savey and long lasting that exception of the sarky founds is increasingly a problem in the bath world. These fonds can be easily and in traditional matter and supermises. This is of concerne will harm of the conserver the mathes. This is of concerne will harm of the same provide a savey and may be without for horse and for and the mathe will operations in the mathes. This is of concerne will harm of the conserver the mathes. is meaning the same provide a savey and long lasting the theorem is the mathematic and supermises. This is of concerne will harm of the conserver the mathematic and supermises are of the mathematic and supermises on the mathematic concerne will harm of the conserver the mathematic and supermises.	spect of Technology a the observations table belikow! redients Natural Ingredient	d and Base 21
In the especially is starchy foods is increasingly a problem in the health work!. These foods is containing hazardons solutions as a form of protection fit consumes from containing hazardons solutions as a form of protection fit consumes from containing hazardons solutions on the market. In the solution of directing Borar and Formalitic for the public to test. Turneric extract is consumers (Fault and Intel Harms and Formalitic for the public to test. Turneric extract is consumers (Fault and Intel Harms and Formalitic for the public to test. Turneric extract is consumers) related is complex boreanism currunnic compands. Borar is containing workly alkall with pH 9,15 - 9,20, Meanschlie, the chemical properties of carcent and insoluble in end as a soluble in oil 50, when foods containing unarrants are dropped on turneric paper, turneric paper will charge color to brick red. Market and black and a soluble in oil 50, when food because Currunnic compands. Corresponder complex boreanism currunnic compands. Market and black and a soluble in oil 50, when food because for antian consumers by any consult in the marking process begins with solution of natural ingredient on the dose by extracting parts of natural ingredients. Market and black and a dark orage solution which can then be uned as a late and and the market by any solution which can then be uned as a late and the market by any solution which can then be uned as a late and and the market by any solution which can then be uned as a late and and the market by any solution which can then be uned as a late and	spect of Technology a the observations table belikow! redients Natural Ingredient	d and Base 21
an le saxly food li traditional nurket sel supermarkets. This his of coarse will have to find outputs li fodoresis carry ou market operations as faren of protection for commerces from. The two bundle Boars and Formalin because it comins to a date outputs it fodores the presence of Boars in fodo because Lucrumin to alle to bears form the table to bears the outputs and to boars will be to bears the outputs as a fodores will be allow the table to bears the outputs as it fodores the presence of Boarse in fodo bears in fodo bearses accurations in table to bears the outputs as containing usardius will will will be 10 ± 0.5 with a fodor output bear outputs and formality bears and formality bearse are different in the output of the same to an indicator of antiral bears are dipped on immeric paper will charge color to brick fodo containing bears are dipped on immeric paper will charge color to brick and the date of the solution. Therefore, turneric care dispersion (antires) paper, turneric paper will charge color to brick have an addition of antiral based to the does by extracting the turneric based in the most of a does by extracting the turneric based in the solution which can then be used as a indicator of antiral based and a dark orages solution which can then be used as a distigention the filters and that area of additions and a dark orages solution which can then be used as a distigention the filters and the addition of antiral based and area orage solution which can then be used as a distigention of the present activity! Withe down the tools and materials needed in the preject activity! Area of Bragmenting With down the tools and materials needed in the preject activity! Area of Bragmenting Area o	spect of Technology a the observations table belikow! redients Natural Ingredient	d and Base 21
Find and shows a decision of the series of the standard of the standard of the series of the standard standard of the standard of the standard of the standard of th	spect of Technology a the observations table belikow! redients Natural Ingredient	d and Base 21
It is lablorede carry out market operations as a form of protection for consumers from foods containing fazardous subtances on the market. It would be a subtance on the formation in foods can be done easily and simply without formation of poors and of promation in foods can be done easily and simply without formation because at cortains compares that a the total state of the state of the prosene of Boras in food because Curcummin and the base and the state of the state of the state of Boras in food because Curcummin and the table based for a state of base in food base. It was a containing weakly blain with ph 15 - 020. Meanwhile, the chemical proteins of curcumin are decloped on turneric pager will charge color to brick rediction. Making balain state in a state the curcumin in turneric by extracting parts of natural ingredients. Rel and Base 110 It was a constant of state and state of a state and state of a state and state of a state and state and state and state at a state of the state and state at a state at the curcumin in turneric by extracting parts of natural ingredients. Rel and Base 110 It was a constant of the state in discussion states and indicator of natural ingredients. Rel and Base 110 It was a constant of the state indicator of natural ingredients. Rel and Base 110 It was a constant of the project activity! Acid and Base 110 It was a constant of the state indicator of a state in the project activity! Acid and Base 110 It was a constant ingredient in the project activity! Acid and Base 110 It was a constant on a constant in the project activity! Acid and Base 110 It was and contain and relation of a state in the project activity! Acid and and contain and relativity in the indicator of a state in the project activity! Acid and and contain and relativity in the indicator of a state in the project activity! Acid and a contain a state in the proje	spect of Technology a the observations table belikow! redients Natural Ingredient	d and Base 21
food containing heardown solutances on the market. How to hundle Boax and Formalin foods can be does easily and simply within hit much it tiltficule for the public to test. Turmeric extrat is to income does and in Boaks can be does easily and simply within hit much it tiltficule for the public to test. Turmeric extrat is to income does and in Boaks can be does easily and simply within hit much it filtered is any base to trans the to break down it to break and in Boaks to in Boaks and hit doe the into a complex Rain Color or what is. The does a containing weakly alkali with pH 0.15 - 0.20. Measwhile, the chemical properties of carcumin are yellow or orange in acid continuon and enter its and simply confidence on berk for its. Perparation indicators of mutual light of the public to estive its its its and its does the into a complex Rain Color or brek for its its and its its its into and its its effect and obtains and red in alkaline confidence. New its hit is an indicator of natural ingestion: Making indicator of natural light directions. The making process begins with chain the the used an anilocator of natural ingestion: Acid and Base 101 Acid and Base 101 Containing base and mutual ingestion: Making indicator of natural ingestion: Acid and Base 101 Containing base and mutual the project activity! Making indicator of natural ingestion: Acid and Base 101 Acid and Base 101 Cont	o the observations table bellow! redients Natural Ingredient	d and Base 21
latecatecy testing which will make it difficult for the public to test. Turmeric extract is considered capable of discerting Borax and formalin because it contains ourcumin compounds. Currumin can detect the presence of Borax in fio because Currumin in a Bab to burak down the borax bonds into Borax is for doesnase Currumin in a Bab to burak down the containing wakey ulsali with pl 0.55 9.20. Meanwhile, the chemical properties of currumin are evolved us or ongoin in acid conditions and red in aliasine conditions. Orange yellow crystalline form, insolable in either and solable in odies or barks for duration interactions of mutual ingredients. United neutratic page will change color to brick red tamal. Color indicator of natural ingredients of the future walt sonoth. Then, extract the currumin in turmeric begin will change to be obselved as an indicator of natural ingredients. Recid and Base 16 Wite down the tools and materials needed in the project activity! Appet of Engineering Appet of Engineering Appet of Engineering 	redients Natural Ingredient	d and Base 21
considered capable of detecting Borax and Formalin because it contains curcumin compounds a. Preparation indicators of mutual ingentions is a complex Boxin Coke or what is composity called a complex beromstano curcumin compound. Borax is containing weakly ulkal with pl 0.15 9.20. Meanwhile, the chemical properties of curcumin are pellow or orange in acti confittons and ref an Balaine conditions. Treatment Orange yellow crystalline form, insolable in ether and solable in oil. So, when food containing borax are dropped on turneric paper, turneric paper will change color to brick red (acti. 2017). Therefore, turneric can be und as an indicator of antural ingredients: Treatment Light and Balaine Conditions and readers of natural ingredients. Added rethanol Coher indicator solations. Light and the dotained a dark orange solution which can then be used an a indicator of antural ingredients. Light and blazene of antural ingredients. Image and the dotained a dark orange solution which can then be used an a indicator of antural ingredients. Light and Base 16 Light and blazene and notating and entry of antural ingredients. Image and obtain antural ingredients. Marking the turneric weakly and base and indicator of antural ingredients. Image and totain antural ingredients. Image and totain antural ingredients. Light and the dotain of antural ingredients. Image and totain antural ingredients. Image and totain antural ingredients. Marking the turneric weakle in the project activity! Image and totain anturation of the pr	redients Natural Ingredient	d and Base 21
Currentin can detect the presence of Borax in food because Currentin is able to break down the horax bunk into Borax hid and time into a complex Resin Coke or whit is commonly called a complex bestomson orcumic compound. a. Preparation Indicators of natural information or composed. Borax is containing weakly alkali with pH 0.15 - 0.20. Meanswhile, the chemical properties of currentin are yellow or compet in acid conditions and red in alkalite conditions. Treatment Orange yellow cystalline form, insolvbin is net were and wohke in oil. So, when food occurating because are dropped on turmerk paper will change color to betick red (and. 2017). Therefore, turmerk paper will change color to betick red (and. 2017). Therefore, turmerk paper will change color to betick red (and. 2017). Therefore, turmerk paper will change color to betick red (and. 2017). Therefore, turmerk paper will change solution which can then be used as an indicator of natural ingredients. Adding ethand line. Therefore dataland 4 adw orange solution which can then be used as an indicator of natural ingredients. Addid ethanol. Addid ethanol Color Indicator of natural ingredients. Indicator of natural ingredients. Addid ethanol Color Indicator of natural ingredients. Indicator of natural ingredients. Addid ethanol Color Indicator of natural ingredients. Indicator of natural ingredients. Addid ethanol Color Indicator of natural ingredients. Indicator of natural ingredients. Addid ethanol Color Indicator of natural ingredients. Indicator of natural ingredients. <td>Natural Ingredient</td> <td>d and Base 21</td>	Natural Ingredient	d and Base 21
the boars bonds into Bork Acid and hind them into a complex Rotin Color or what is commonly called a complex boronsino curumic compound. Image: The transmit is a performed to the performed to the transmit is the transmit performed to the transmit performed to the transmit is needed in the project activity! Answer: Append of Ramin and the transmit performed to the project activity! Answer: Append of Ramin and Ramin a	Natural Ingredient	d and Base 21
commonly called a complex boromiums curcumin compound. Image of the second	Activ	d and Base 21
commonly called a complex boronasino curcumic compound. Borax is containing weakly shall with pH 0.15 9.20. Meanwhile, the chemical properties of curcumin are yellow or oange in acid conditions and red in alkalite condition. Chang yellow crystalline form, incolable in ether and soluble in oil. So, when floods containing beax are dropped on turnerk: paper will change color to brick red (Acid. 2017). Therefore, turneric can be used as an indicator of natural ingredients. Making indicator of natural ingredient can be done by extracting parts of natural ingredients. Making indicator of natural ingredient can be done by extracting parts of natural ingredients. Added relational indicator solution: Then, extract the curcumin in turners by adding ethanol thes filtered and obtained a dark orange solution which can then be used as an indicator of natural ingredients. Acid and Base 16 (A) Virite down the tools and materials needed in the project activity! Answeer: Tools: Materials: Materials: Materials: Appect of Engineering		d and Base 21
Barefaction Derax is containing weakly siked with pf1,15 = 0.20. Meanwhite, the chemical properties of currentin are yellow or company in actionations and the a bilable containions. Orage yellow crystalline form, insoluble is ether and soluble in oil. So, when foods containing borax are dropped on turneric paper, turneric paper will change color to brick red (Actal. 2017). Therefore, turneric can be used as an indicator of natural ingredients: Making indicator of natural ingredient can be done by extracting parts of natural ingredients to obtain natural indicator solutions. The making process begins with adding othanol then filtered and obtained a dark orange solution which can then be used as an indicator of natural ingredients. Actid and Base 16 Chemical materials needed in the project activity! Asswer: Yithe down the tools and materials needed in the project activity! Maverential: Tools: Materials: Materials:		d and Base 21
properties of currum are years or congre in acid communits and real in all and income in oil. So, when foods to corraining boreas are dropped on turmerk: paper, turmerk: paper will change color to betck red (Aent, 2017). Therefore, turmerk: paper, turmerk: paper will change color to betck red indicator of antiral ingredients. Making indicator of natural ingredients in the door by extracting parts of natural ingredients to obtain natural more tail indicator solutions. The making process begins with making or graving the turmerk with smooth. Then, extracting parts of natural ingredients are an indicator of natural ingredients. Acida and Base 16 Cale Making them fitteed and obtained a dark orange solution which can then be used as an indicator of natural ingredients. Acida and Base 16 Cale Write dowen the tools and materials needed in the project activity! Answer: Making in the interval and off of 3, deregand the interval in the interval in and intervals in gredients. Making channel field using natural ingredients. Materials: Materials: Appect of Engineering		d and Base 21
containing berax are dropped on turmerk paper, turmerk paper will change color to brick red Image: Color to brick red Making indicator of natural ingredients. Making indicator of natural ingredients to obtain natural model. Then, estinct the curcumin in turmerk by adding ethnol the fitteed and obtained a dark orange solution which can then be used as an indicator of natural ingredients. Image: Color of natural ingredients in turmerk by adding ethnol the fitteed and obtained a dark orange solution which can then be used as an indicator of natural ingredients. Lecid and Base 16 Image: Color of natural ingredients K(A) Image: Color of natural ingredients Vitte dowen the tools and materials needed in the project activity! Image: Color of the indicator of 3, dress and haserial in the project activity! Maxwer: Image: Color of Engineering Image: Color of Color of 3, dress and Asswer: Materials: Image: Color of Engineering Asswer:		d and Base 21
(Aent. 2017). Therefore, tarmeric can be used as an indicator of natural ingredients. Making indicator of natural ingredient can be done by extracting parts of natural ingredients to obtain natural material indicator solution. The making process begins with adding ethanol then filtered and obtained a dark orange solution which can then be used as an indicator of natural ingredients. Acid and Base 16 C C C C C C C 		d and Base 21
Making indicator of natural ingerdient can be done by extracting parts of natural ingerdients to obtain natural ingerdients or solutions. The making process begins with moving or graphic the urmerks will smooth. Then, extract the curcumin in turners by adding othanoi thes filtered and obtained a dark orange solution which can then be used as an indicator of natural ingerdients. Acid and Base 16 (A) S Write down the tools and materials needed in the project activity! Answer: Tools: Materials: Materials: Append of Engineering		d and Base 21
Ingredients to obtain natural material indicator solutions: The making process begins with mechang or grating the urmeric wall smooth. Then, extrat the curcumin in turmeric by adding ethanol the fitteed and obtained a dark orange solution which can then be used as an indicator of natural ingredients. Acid and Base 16 (A) With down the tools and materials needed in the project activity! Answer: Materials: Materials: Append of Engineering Append of Engineering		d and Base 21
moking or grating the turmeric well smooth. Then, extract the curcumin is turmeric by adding retunnal then filtered and obtained a dark orange solution which can then be used as as indicator of natural ingredients. Actid and Base 16 CAC) Control of natural ingredients Control of natural ingredients Control of the tools and materials needed in the project activity! Answer: Teols: Materials: Materials: Aspect of Engineering		d and Base 21
adding ethanol then filtered and obtained a dark orange solution which can then be used as an indicator of natural ingrediens. Acid and Base 16 (A) Write down the tools and materials needed in the project activity! Answer: C. Based on the experiments that he identified using natural ingredients Answer: Asswer: Asswe		d and Base 21
Indicator of natural ingredients.		d and Base 21
Acid and Base 16 (A) (A) Virite down the tools and materials needed in the project activity! Answer: Tools: Materials: Materials: Aspect of Engineering		d and Base 21
(A) With down the tools and materials needed in the project activity! Answer: Materials: Aspect of Engineering		d and Base 21
(A) Write down the tools and materials needed in the project activity! Materials: Materials: Aspect of Engineering		d and Base 21
(A) With down the tools and materials needed in the project activity! Answer: Materials: Aspect of Engineering		d and Base 21
(A) Write down the tools and materials needed in the project activity! Materials: Materials: Aspect of Engineering		d and Base 21
Write down the tools and materials needed in the project activity! Answer: Tools: Materials: Materials: Appect of Engineering	(B)	
Write down the tools and materials needed in the project activity! Answer: Tools: Materials: Materials: Appect of Engineering	(B)	
Write down the tools and materials needed in the project activity! Answer: Tools: Materials: Materials: Appect of Engineering	(B)	
Write down the tools and materials needed in the project activity! Answer: Tools: Materials: Materials: Appect of Engineering		
Answer: Teols: 		
Answer: Tools: 		
Answer: Teols: 		7(2
Answer: Tools: 	· · · · · · · · · · · · · · · · · · ·	6
Answer: Teols: 		Aspect of Mathematics
Tools: identified using merral ingred Materials: identified using merral ingred Materials: Aspect of Engineering	ve been carried out, the sample of the t	test solution that has be
Materials: the concentration of H ⁺ kors and Answer: Asswer:	ints indicators is further identified us	
Materials:	solution has a pH of 13, and aquades	has a pH of 7. Determ
Aspect of Engineering	OH ions in the solution!	
Design work speeches of project activities to be causied out to identify the speech existing or		
acid or base!		
Answer:		
d. How does natural ingredients in	licator change color in acid, base, and i	neutral conditions?
Answer:		
a. What the result has result has result has result have	lients solution be used as an acid-base	indicator? Evaluto your
opinion!	and the second sec	
Answer:		
Acid and Base 20		
		Acid and Base 23
		Acid and Base 23
		Acid and Base 23
(C)	(D)	Acid and Base 23

Fig 3. (A) Science Aspects (B) Technology Aspects (C) Engineering Aspects (D) Mathematics Aspects

3.4 Validity

The student worksheet validity is viewed from two criteria, namely content validity and construct validity (Nieveen and Theerjd, 2010). Validation aims to determine the correctness and feasibility of student worksheet. The validity results were obtained from two chemistry lecturers and one chemistry teacher who scored through the validation sheet. The following results of student worksheet validation in Fig 4.




Fig 4. Student worksheet validation results

Content validity is seen from the suitability of the material with the learning objectives. The aspects contained in the content validity include (1) suitability of the material with the 2013 Curriculum, basic competencies, learning indicators and learning objectives, (2) suitability of student worksheet with the PjBL model, (3) suitability of material with practicum activities (4) and suitability of student worksheet with the STEM aspect. The validation results on the content criteria obtained an average score of 92.95% with the score interpretation by Likert scale included in very valid category. This shows that the aspects of content criteria are accordance with the 2013 Curriculum references.

Construct validity includes three criteria, namely language, presentation, and graphics to teach materials producing design can support the quality of student worksheet (Nieveen and Theerjd, 2010). The results of validation on the construct validity criteria in Fig 5.

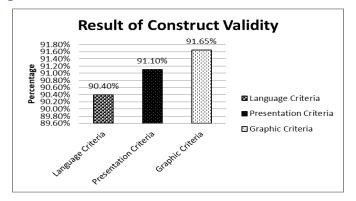


Fig 5. Construct validity results

³⁰ I.N. Khofifah & Mitralis. Student worksheet oriented on STEM with PjBL model

The mean score results obtained on the criteria for language, presentation, and graphics sequentially are 92.95%, 91.10%, 91.65%, with the score interpretation on the Likert scale belong to a very valid category. The language criteria show that the language used is correct, so the information conveyed is easy for students to implement. The presentation criteria show that the information presented (covers, pictures, the order of material) is systematic and in accordance with the content of the student worksheet, it can generate motivation and students attractiveness in understanding of material being studied. Graphic criteria make it easier for students to understand and read material with several components, namely the use of fonts, layouts, images, tables, backgrounds, formulas, and appropriate writing colors (Lestari et al. 2018). After got the validity test implementation, the limited trial was conducted at SMAN 1 Gedangan by online learning to nine students of XI IPA class to obtain the practicality and effectiveness data of the STEM-PjBL student worksheet.

3.5 Practicality

The student worksheet practicality in results terms based on observations and questionnaires students by using student worksheet. Practicality aims to know the level of student worksheet ease when used in the learning process (Lestari et al. 2018). Activities carried out by students during learning were observed by two observers. The data generated refers to the STEM-oriented PjBL stage. The results of participant activity observations in Fig 6.

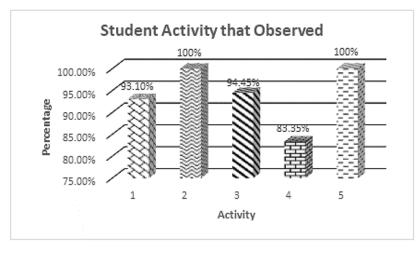


Fig 6. Student activity observation results

The activities of STEM implementation aspects with the PjBL model are categorized as follows by (1) starting essential questions, (2) assign the project, (3) create a schedule, (4) monitor students and project progress, (5) valuation and project presentation. Based on Fig 6, the students activities towards the use of student worksheet are very well developed. However, there are still activities that don't reach the maximum results shown in categories 1 and 4 with the proportions

obtained by 93.10% and 83.35%. Through this research, students are expected to be able find the information individually, so their learning is meaningfull. The third category present the proportion of acquisition of 94.45% because in the current condition with online learning, students can't properly distribute group tasks. Students in their implementation provide a project framework that can guide them find problem solutions that can complete the project according to predetermined time (Astuti et al. 2019). The effective use of time in conducting experiments shows that good cooperation between members has built (Zakiah et al. 2015). In total, the mean proportion obtained is 95.18% with the interpretation of the score included in the very practical category (Riduwan, 2016).

After the learning process using student worksheet, students are given a response questionnaire to see the practicality student worksheet. Questionnaire participants who answered questions related to the content, presentation, and graphic criteria, language, and implementation. Fig 7 diagram showing the results of students responses.

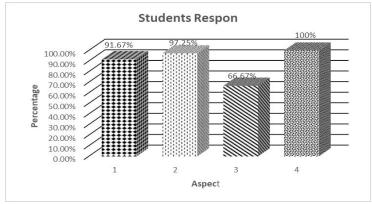


Fig 7. Student response questionnaire results

The response questionnaire results obtained on the content, presentation, and graphic, language, implementation criteria sequentially were 91.67%, 97.25%, 66.67%, 100%. Content criteria for students' understanding of the material on acid-base material contained in the student worksheet. This shows that the activities presentation accordance with the content criteria, thus motivating students in acid-base material learning. The presentation and graphic criteria show that the attractive student worksheet presentation makes students not bored. According Prastowo (2014) that the student worksheet design presented with a images combination and short explanations are more effective and attractive because it can convey the message or content of image as a whole (Lukman et al. 2019). It doesn't create the impression of being bored and unattractive to students. The linguistic criteria have included the use of clear and easy to apply language. Students aren't confused and don't understand the different ones, making it easier to understand the material that presented. The implementation criteria show that students in carrying out activities

are involved and have a high curiosity. All criteria in the response questionnaire showed a mean result of 88.90% with the very practical category.

3.6 Effectiveness

The student worksheet effectiveness has got from the student improvement learning outcomes through the pretest and posttest scores. The pretest was given before using the developed student worksheet and the posttest was given after it. The test results are used to see the completeness of the students learning outcomes in cognitive domain by working on the questions given. Fig 8 shows the completeness of students learning outcomes.

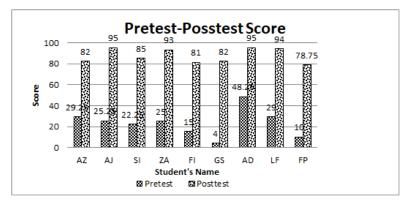
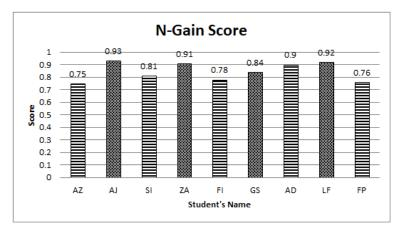
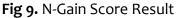


Fig 8. Students' Learning Outcomes





Based on Fig 8 the pretest results before using student worksheet can show that all students didn't complete with result \leq 75. This shows that PjBL model which integrated with STEM, can improve students' understanding of material concepts. These results are appropriate with research that conducted by Furi et al. (2018) STEM integrated PjBL model is significantly more effective in increasing the material conceptual understanding. The pretest and posttest data then analyzed using the N-Gain score criteria that shows in Fig 9.

Based on the N-Gain analysis in Fig 9 shows an increase in the posttest value. The results of the average N-Gain score obtained by students was 0.84 and included in high category. This shows that the developed student worksheet is very effective in making students more creative, critical, collaborative, and communicative (Rahmatina et al. 2020).

The students' answers evidenced this increase results in the correct posttest questions accordance with STEM aspects. Science is based on the students application to understand the basic concepts of acid-base material to identify problems in everyday life. Aspect technology is based on the students application in applying natural product indicators to identify the solution acidic properties. This research encourages high curiosity, thus influencing students to apply it directly. The engineering aspect is based on the students ability to come up with problems solving logical ideas. Students are required to plan the experiments on indicators of natural product which are acid-base in a solution. The resulting design is an innovative product development of acid-base indicators by utilizing natural product that are around. This study used natural product such as turmeric, purple cabbage, roses, and dragon fruit as depicted on Fig 10.




Fig 10. (A) turmeric (B) purple cabbage (C) roses (D) dragon fruit

Turmeric contains curcumin which can provide clear and rapid color changes in acidic situations by giving a light yellow color, while in alkaline conditions it gives a brownish red color (Sundari, 2016). Purple cabbage contains high anthocyanin substances and can provide clear color changes, where in an acidic atmosphere it gives a red color and the atmosphere that gives a blue color (Erwin et al. 2015). Roses and dragon fruit also contain anthocyanin substances, giving a red color change in an acidic atmosphere and give a yellow color in an alkaline atmosphere (Maryanti et al. 2011; Yulfriansyah and Novitriani, 2016). The anthocyanin substances presence give color changes to these natural product so they can be used as natural indicators. In addition, these natural product are easily found in the surrounding environment. The use of natural product, in this case, is to apply green chemistry. One of the principles of green chemistry implemented the prevention of waste, the use of damaged raw materials, and safe conditions and preventing accidents (Mitarlis et al. 2018). The Mathematic aspect of the dictionary based on students application in estimating the

pH value based on the color that can be shown in the test solution is then used to calculate the concentration of $[H^+]$ and $[OH^-]$.

The student worksheet use developed based on the STEM-PjBL makes students innovate to develop products, processes, and applications that useful solving problems in everyday life. Its is in line with Titu (2015) research, which states that the STEM integrated PjBL model is very appropriate to be applied in learning because it can increase student learning activities in completing a project that applied in everyday life.

4. Conclusion

Based on data analysis and discussion of research results, it can be concluded that the developed student worksheet oriented on STEM with project-based learning model is feasible in terms of validity, practicality, and effectiveness. Validity that includes content and constructs validity (language, presentation, and graphics) obtains a very valid category score. The practicality of student worksheets in terms of activity observations and students' responses obtained scores in the very practical category. The student worksheet's effectiveness in terms of the completeness of the learning outcomes of students showed an increase in the average N-Gain score with a very high category and was effective to use. So, the developed students worksheet oriented to STEM with PjBL model on acid base matter by using natural product is feasible for use in the learning.

References

- Afriana, J., Permanasari, A., and Fitriani, A. (2016). Penerapan project based learning terintegrasi STEM untuk meningkatkan literasi sains siswa ditinjau dari gender. Jurnal Inovasi Pendidikan IPA, 2(2), 202-212. DOI: 10.21831/jipi.v2i2.8561
- Astuti, I. D., Toto, T., and Yulisma, L. (2019). Model project based learning (PjBL) terintegrasi STEM untuk meningkatkan penguasaan konsep dan aktivitas belajar siswa. *Quangga: Jurnal Pendidikan dan Biologi*, 11(2), 93-98. **DOI:** 10.25134/quagga.v11i2.1915
- Bybee, R. W. (2013). The case for STEM education: Challenges and Opportunity. Arlington, VI: National Science Teachers Association Press.
- Depdiknas. (2008). Panduan pengembangan bahan ajar. Jakarta: Direktorat Jenderal Manajemen Pendidikan Dasar dan Menengah.
- Erwin, Nur, M. A., and Panggabean, A. S. (2015). Potensi pemanfaatan ekstrak kubis ungu (Brassica oleracea L.) sebagai indikator asam basa alami. Jurnal Kimia Mulawarman, 13(1), 15–18.
- Furi, L. M. I., Handayani, S., & Maharani, S. (2018). Eksperimen model pembelajaran project based learning dan project based learning terintegrasi stem untuk mengingkatkan hasil belajar dan kreativitas siswa pada kompetensi dasar teknologi pengolahan susu. Jurnal Penelitian Pendidikan, 35(1), 49-60. DOI: 10.15294/jpp.v35i1.13886

Hake, R. R. (1999). Interactive engagement versus traditional methods: A six thousand

student survey of mechanics test data for introductory physics courses. American Journal of Physics, 66(1), 64–67.

- Harefa, N., Silalahi, N.F.D., Sormin, E., Sanga Purba, L.S.L., & Sumiyati, S. (2019). The difference of students' learning outcomes with project based learning using handout and sway Microsoft 365. Jurnal Pendidikan Kimia, 11(2), 24–30. DOI: 10.24114/jpkim.v11i2.14459
- Hendayana, Y. (2020). Tantangan dunia pendidikan di masa pandemi, Kementerian Pendidikan dan Kebudayaan. Retrivied December 17, 2020, from https://dikti.kemdikbud.go.id/kabardikti/kabar/tantangan-dunia-pendidikan-di-masa-pandemi/
- Ibrahim, M., and Wahyukartiningsih. (2014). Model pembelajaran melalui pemaknaan. Surabaya: Unesa Press.
- Kemendikbud. (2018). Permendikbud No.36 Tahun 2018 tentang Perubahan Peraturan Kurikulum 2013. Jakarta: Kemendikbud (pp. 1–12).
- Lestari, L., Alberida, H., and Rahmi, Y. L. (2018). Validitas dan praktikalitas lembar kerja peserta didik (LKPD) materi kingdom plantae berbasis pendekatan saintifik untuk peserta didik kelas X SMA/MA. Jurnal Eksakta Pendidikan, 2(2), 170-177. DOI: 10.24036/jep/vol2-iss2/245
- Lukman, I., Damanik, M., Silaban, S., & Kembaren, A. (2019). Development of problem based learning innovative student worksheets in learning the concept of chemistry for senior high school students. *Journal of Transformative Education and Educational Leadership*, 1(1), 23-28.
- Maryanti, E., Trihadi, B., and Ikhwanuddin. (2011). Pemanfaatan ekstrak bunga mawar merah (Rosa hibrida bifera) sebagai indikator pada titrasi asam basa. Jurnal Gradien, 7(2), 697-701.
- Melania, E. P. (2020). Pembelajaran Berani, Apakah Efektif untuk Indonesia?. Kompas. Retrivied January 20, 2021, from https://muda.kompas.id/baca/2020/04/06/pembelajarandaring-apakah-efektif-untuk-indonesia/
- Mitarlis, S., Ibnu, S., Rahayu, S., & Sutrisno, Sutrisno. (2020). The effectiveness of new inquiry-based learning (NIBL) for improving multiple higher-order thinking skills (M-HOTS) of prospective chemistry teachers. *European Journal of Educational Research*, 9(3), 1309–1325. **DOI:** 10.12973/eu-jer.9.3.1309
- Mitarlis, Azizah, U., and Yonatha, B. (2018). Pemanfaatan indikator alam dalam mewujudkan pembelajaran kimia. Jurnal Penelitian Pendidikan IPA, 3(1), 1–7.
- Mulyani, T. (2019). Pendekatan pembelajaran STEM untuk menghadapi revolusi. Seminar Nasional Pascasarjana 2019, 453–460.
- Nieveen, N., and Theerjd, P. (2010). An introduction to educational design research enscede. SLO: Netherland Institute for Curriculum Development.
- Ningtyas, P. K., Widarti, H. R., and Ibnu, M. S. (2019). Pengembangan bahan ajar dengan pendekatan STEM PjBL berbasis kontekstual pada materi asam dan basa untuk siswa kelas XI SMA/MA. Prosiding Seminar Nasional Kimia dan Pembelajarannya (SNKP), 373–381.
- Nua, M. T. P., Wahdah, N., and Mahfud, M. (2018). Pengembangan lembar kerja peserta didik (LKPD) K-13 berbasis discovery learning siswa SMA kelas X pada materi analisis vektor. *Jurnal Nalar Pendidikan*, 6(2), 95–104.
- OECD. (2018). PISA 2018 Result-Combined Executive Summaries Volume I, II & 3. Retrivied January 16, 2020, from https://www.oocd.org/pisa/Combined Executive Summaries PISA 2018 pdf

https://www.oecd.org/pisa/Combined_Executive_Summaries_PISA_2018.pdf

- Permanasari, A. (2016). STEM education: Inovasi dalam pembelajaran sains. Prosiding Seminar Nasional Pendidikan Sains (SNPS), 23-34.
- Prastowo, A. (2014). Panduan kreatif membuat bahan ajar inovatif: Menciptakan metode pembelajaran yang menarik dan menyenangkan. Yogyakarta: Diva Press.
- Pratiwi, S. N., Cari, C., and Aminah, N. S. (2019). Pembelajaran IPA abad 21 dengan literasi sains siswa. Jurnal Materi dan Pembelajaran Fisika (JMPF), 9(1), 34–42.
- Rahmatina, C. A., Jannah, M., and Annisa, F. (2020). Pengembangan bahan ajar berbasis STEM (science, technology, engineering, and mathematics) di SMA/MA. Jurnal Pendidikan Fisika dan Fisika Terapan, 1(1), 27-33. DOI: 10.22373/p-jpft.v1i1.6531

Riduwan. (2016). Skala pengukuran variabel-variabel penelitian. Bandung: Alfabeta.

- Sadikin, A., and Hamidah, A. (2020). Pembelajaran daring di tengah wabah covid-19. *Biodik*, 6(2), 214-224. **DOI:** 10.22437/bio.v6i2.9759
- Silaban, S. (2021). Pengembangan program pengajaran. Medan: Yayasan Kita Menulis.
- Slavin, R. E. (2011). Psikologi pendidikan. Jakarta: PT. Indeks.
- STEM, I. (2020). ISLE Based STEM Education. Retrivied December 17, 2020, from https://stem.id/about-us/
- Sundari, R. (2016). Pemanfaatan dan efisiensi kurkumin kunyit (*Curcuma domestica VAL*) sebagai indikator titrasi asam basa. (2016). *Teknoin*, 22(8), 595-601. **DOI**: 10.20885/teknoin.vol22.iss8.art5
- Susanti, L. Y., Hasanah, R., & Khirzin, M. H. (2018). Penerapan media pembelajaran kimia berbasis science, technology, engineering, and mathematics (STEM) untuk meningkatkan hasil belajar siswa SMA/ SMK pada materi reaksi redoks. *Jurnal Pendidikan Sains (JPS)*, 6(2), 32. **DOI:** 10.26714/jps.6.2.2018.32-40
- Titu, M. A. (2015). Penerapan model pembelajaran project based learning (PjBL) untuk meningkatkan kreativitas siswa pada materi konsep masalah ekonomi. Prosiding Seminar Nasional Pendidikan Ekonomi FE UNY, 176–186.
- Wahyono, P., Husamah, H., and Budi, A. S. (2020). Guru profesional di masa pandemi COVID-19: Review implementasi, tantangan. Jurnal Pendidikan Profesi Guru, 1(1), 51–65. DOI: 10.22219/jppg.v1i1.12462
- Wisudawati, A. W. (2018). Science technology engineering and mathematics (STEM) education approach against a microscopic representation skill in atom and molecule concept. International Journal of Chemistry Education Research, 2(1), 1–5. DOI: 10.20885/ijcer.v2i1.10067
- Witri, E., Ngatijo, N., & Haris Effendi-Hasibuan, M. (2020). Development of electronic student worksheets based on toulmin argumentation patterns to improve argumentation skills in basic acid materials. *Jurnal Pendidikan Kimia*, 12(3), 116–123. **DOI:** 10.24114/jpkim.v12i3.21160
- Yulfriansyah, A., & Novitriani, K. (2016). Pembuatan indikator bahan alami dari ekstrak kulit buah naga (hylocereus polyrhizus) sebagai indikator alternatif asam basa berdasarkan variasi waktu perendaman. Jurnal Kesehatan Bakti Tunas Husada, 16(1), 153. DOI: 10.36465/jkbth.v16i1.178
- Zakiah, Z., Silalahi, A., & Muchtar, Z. (2015). Pengembangan penuntun praktikum tipe discovery dan tipe project based learning pada pembelajaran elektrolit dan non elektrolit di SMA. Jurnal Pendidikan Kimia, 7(1), 83-94.